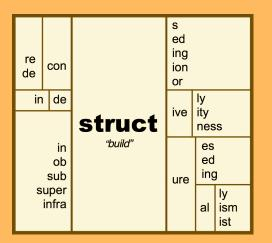


Structured Word Inquiry The Joy of Understanding Spelling



struct + ure/ + ed \rightarrow structured in + struct + ion \rightarrow instruction

Instruction which *builds* understanding of word *structure* as a tool for investigating the the interrelation of spelling an meaning.







Peter Bowers & Lyn Anderson

SWI Workshops Jan 30 & Feb 6, 2016 @ The Nueva School



Guides for Structured Word Inquiry

Two Guiding Principles of Structured Word Inquiry

- The primary function of English spelling is to represent meaning.
- The conventions by which English spelling represents meaning are so well-ordered and reliable that spelling can be investigated and understood through scientific inquiry.

Scientific inquiry is necessary to safely guide spelling instruction and understanding.

Scientific inquiry is the only means by which a learning community can safely accept or reject hypotheses about how spelling works.

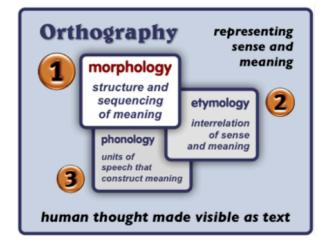
Click <u>here</u> for a full draft document expanding on these ideas, including definitions of key concepts and terms.

Process of "Structured Word Inquiry"

- 1) Prompt learners with an interesting spelling question. (e.g., why <g> in <sign>?)
- 2) Strategically present a set of words that makes the relevant pattern more salient.
- 3) Help learners hypothesize a solution from carefully presented evidence.
- 4) Guide testing of learners' hypotheses and identify the precise convention that explains the original question.
- 5) Practice the identified pattern with appropriate tools (e.g., word sums, flow charts).

See more on structured word inquiry, and the difference between "teacher-led inquiry" and "inquiry-led teaching" at this <u>link</u>.

A model of English orthography from www.realspelling.com



Found an interesting word?

Investigate with these 4 questions...

- 1. What does the word mean?
- 2. How is it built?
- Can you identify any bases or affixes with a word sum?
- 3. What other related words can you think of? • Morphological relations: Can the Word Searcher help you find words that could join your word on a matrix?
 - Etymological relations: Can a word origin dictionary (e.g. <u>Etymonline</u>) help you?
- 4. What are the sounds that matter?
 - What grapheme/phoneme correspondences can you find that fit within your hypothesized morphemes?

What is crazy -- the English spelling system, or our typical systems for teaching spelling?

Consider the frustration experienced by the student in this story. The teacher does the best his training allows as he tries to help his student deal with yet another "irregular" spelling. Imagine the consequences for learning when such experiences are repeated over and over.

"Know More Explosions"

Excerpt from a Grade 4 teacher's email

My program is for junior students identified with behaviour problems, problems which make their full-time participation in "standard" classrooms problematic for everyone involved. Most of our students have ADHD identifications, often coincident with LDs and other difficulties, and virtually all of them read more than two grade levels lower than they should. In many instances, the students' behaviour difficulties and their language deficits pose a chicken-and-egg question.

In a guided reading session I was doing with a burly and eager Grade 4 student reading at PM 9, the student pointed to the work "know" and asked what it said. Knowing my students, I prepared him for my answer with "OK, this is going to blow your mind, but" When I finished with "It says /no/," he didn't miss a beat. He tore the book off the table and flung it across the room. And then he started: "It does not f*#!ing say 'no!' " - giving the whole class a language lesson as he tore a path toward the classroom door - "<k> says /k/ and <w> says /w/, so it does not say f*#!ing 'no' !" How am I supposed to learn this sh*!t when the rules change? <K> f*#!ing says /k/!"

After the student de-escalated – and being told that <knight> says /night/ DIDN'T help, I promised him I'd find out why that word is pronounced as it is. Cursing our crazy spelling system seems like a natural response to Robb's story about the struggle to learn and teach reading and spelling in English. It would be *so* much easier if we just had a reliable, logical spelling system!

Ironically, it turns out that our spelling system *does* meet these exact criteria. Unfortunately this assertion seems absurd in light of the instruction most of us have received.

It is important to recognize, however, that the common assumption of English spelling as an unreliable, exception-riddled system is a hypothesis that can be tested.

The science of spelling: Scientific inquiry of the conventions of English spelling provides plenty of evidence that our spelling system is an extremely reliable and ordered system for representing the meaning of words to English speakers. (e.g. <u>Carol Chomsky, 1970</u>).

There is obviously much more to spelling than morphology. However, scientific analysis of English spelling makes it clear that we cannot make sense of our spelling system *without* morphological understanding.

Orthographic morphology is the conventional system by which spoken morphemes are written. Instruction can direct the attention of learners to this concrete representation of the meaning structure of words. Students can use morphological knowledge gained through instruction to define words they were not taught, but which are morphologically related to words that they were taught. (Bowers & Kirby, 2010). However, teaching morphology is not only about showing learners how bases and affixes can be used to learn new vocabulary.

Robb

Click here for lessons investigating the spelling of <know> inspired by Robb's story.

Touching on the Research

Research has long emphasized the importance of letter-sound knowledge for literacy development (e.g., Adams, 1990; Rayner et al., 2001). There is an enormous amount of research showing that instruction which explicitly teaches graphemephoneme correspondences and phonemic awareness is more effective that "whole word" based instruction which does not emphasize the internal structures of words. That evidence, however, says nothing about the effect of teaching about morphology, or the interrelation of morphology and phonology. Nevertheless, many researchers and research models recommended not addressing morphology until later years. In her seminal 1990 book, Adams wrote,

"Although teaching older readers about the roots [base morphemes] and suffixes of morphologically complex words may be a worthwhile challenge, teaching beginning or less skilled readers about them may be a mistake" (p. 152).

The following 20 years of research largely behaved as though there was clear evidence supporting this hypothesis. In 2010 meta-analyses of morphological interventions were finally conducted (Bowers & Kirby, 2010; Goodwin & Ahn, 2010; 2012) to test that assumption. The exact opposite was found.

Not only did morphological instruction help students in general, *less able and younger students gained the most from morphological instruction.* Devonshire, Morris, & Fluck (2013) Conducted an intervention with 5-7 year olds that compared an experimental group with instruction of the interrelation of morphology, phonology and etymology with word sums and matrices to best practice phonics like instruction. They found significant effects on standardized measures of reading and spelling for the experimental group. There is no research evidence showing that phonology needs to be taught before morphology.

Meta-Analyses & Reviews of Morphological interventions

Authors	Findings	Journal		
Reed (2008)	Benefits overall	Learning Disabilities		
	 Especially less able 	Research & Practice		
7 studies	(not statistical meta-analysis).			
Bowers, Kirby &	Benefits overall	Review of Educational		
Deacon (2010)	 Largest effect for less able 	Research		
22 studies	 Effects for Pre-School to Gr. 2 ≥ Gr. 3 -8 			
Goodwin & Ahn (2010)	 Significant effects for less able 	Annals of Dyslexia		
17 studies	(studied children with learning disabilities)			
Carlisle (2010)	Benefits overall even with youngest	Reading Research		
16 studies	students.	Quarterly		
Goodwin & Ahn (2013)	Benefits overall	Scientific Studies of		
30 studies	 Significant differences in effects for English speaking students for MA, PA, Vocab, decoding, spelling (not RC) Larger effect sizes with younger students 	Reading		

The best evidence is that we should teach how the writing system works from the start. See a teacher friendly review of the research here.

It makes sense that learning letter-sound correspondences would be facilitated by a fuller *understanding* of how they operate within the morphological frame. As linguist Richard Venezky pointed out long ago, "the simple fact is that the present orthography system is not merely a letter-to-sound system riddled with imperfections, but, instead, a more complex and more regular relationship wherein phoneme and morpheme share leading roles" (Venezky, 1967, p. 77).

Teachers need to know about more than morphology to explain these spellings, but establishing the morphological structure of a word is a necessary part of that process, even for base words.

Is <does> really an irregular spelling?

Typically instruction leads children to believe that <does> is one of many irregular spellings they have to memorize. In contrast, the word <goes> is treated as regular.

See how the matrix and word sums below make sense of these spellings by providing a concrete representation of the interrelation of structure and meaning of the <do> and <go> word families.



Word Sums for	<do> and <go></go></do>	
do + ing \rightarrow doing	go + ing \rightarrow going	
do + es \rightarrow does	go + es \rightarrow goes	
do + ne \rightarrow done	go + ne \rightarrow gone	

With these linguistic tools, children can be introduced to <does> as an ingenious spelling because it marks its meaning connection to its base <do> with a consistent spelling. The spelling structure of these word families is a brilliant opportunity to show children why it is useful that most letters (graphemes) can represent more than one pronunciation. Only in this way could the spelling of <do> and <does> use the same spelling of the base!

Instead of adding it to a list of irregular words, teachers who understand morphology can use the spelling of a word like <does> to introduce children to the ordered way their spelling system works.

"Teachers who consider English a chaotic and unprincipled writing system likely foster a similar view among their students. Such pupils may not look for patterns in the system because they believe that few exist to be discovered. Teachers who appreciate the writing system can help students find its patterns, fostering a positive attitude about spelling"

Treiman and Kessler (2005, p. 133)

Links to Structured Word Inquiry Videos



Click <u>here</u> for a tutorial video showing how beginners can use the Word Microscope to guide an investigation through a stud of the word <discovery>.

Click <u>here</u> for an inspiring video on Lyn Anderson's "Beyond the Word" Blot. It

shows 5-year-old students investigating

the word <carnivore> and some of its

surprising relatives in Etymonline.





Click <u>here</u> for a video of a tutoring session with a 7-year old investigating the meaning-spelling connections between words with the matrix and word sum.

Click <u>here</u> for an inspiring video / post from a Grade 5 public school with students describing their experience learning through structured word inquiry. See a WW Update on this post <u>here</u>.



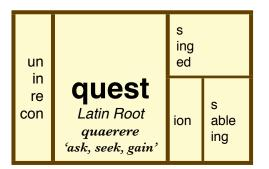
Click <u>here</u> to see Etymonline author Douglas Harper discuss an investigation with Pete linking <spice> with many surprising relatives. So rich!

Click <u>here</u> for a Grade 7 student explaining his understanding of the political world through linguistic analysis of the word <dissent>.

- Explore a bank of videos of structured word inquiry in classrooms at this YouTube page.
- See the process of SWI investigations (inc. videos) at <u>THIS</u>
 <u>NEW ARCHIVE</u>.

The word matrix

(www.realspelling.com)



The **word matrix** marks the only feature of an orthographic morphological family that is stable - the underlying orthographic representation of its morphemes. These representations correspond to what <u>Carol Chomsky (1970)</u> called "lexical spellings."

The pronunciation and connotation of a morpheme can vary across members of a family. The lexical spelling of a morpheme -- that is captured by word sums and matrices -- remains stable.

The morphological matrix is a map of the interrelation of *structure* and *meaning* of written word families

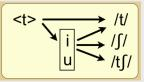
The word matrix represents members of an orthographic morphological word family. Such word families share a connection in *both* **structure** and **meaning**. (Real Selling tutorial films on morphology <u>here</u>.)

- structure: common underlying spelling of the base
- *meaning*: common ultimate etymological origin of the base

Inclusion of a word in a matrix is tested with a word sum. The word sum isolates the constituent morphemes (bases and affixes) on one side of the rewrite arrow (marking all morphological <u>suffixing conventions</u>) and on the other, the realized surface structure of the word.

An "echo" of the denotation of the root meaning of the base of any word represented by a matrix can be detected in the connotation of that realized word. The denotation of the root meaning of a word is checked with an etymological reference (e.g. <u>etymonline.com</u>).

Interrelation of graphemes and morphemes



Graphemes comprised of single letters or 2- or 3-letter teams that represent a phoneme. They occur within morphemes.

Possible phonological representations of a grapheme are signaled by circumstances.

The diagram above shows three of the possible phonological representations of the <t> grapheme. Two of these are realized in the words of the <quest> matrix shown on this page.

Note that since the <o> and the <e> graphemes in <does> are not in the same morpheme, there is no <oe> digraph in this word.

base spelled	base pronounced	Word S	rd Sums (examples listed by pronunciation of base)		
	<mark>/kwεst∫/</mark>	quest + ion \rightarrow question	$quest + ion + able \rightarrow questionable$		
<quest></quest>	/kwɛst/	in + quest \rightarrow inquest	con + quest \rightarrow conquest re + quest + ed \rightarrow requested		
matrix	base spelled	base pronounced	Word Sums (examples listed by pronunciation of base)		
do ing		base pronounced /du:/	Word Sums (examples listed by pronunciation of base) do + ing \rightarrow doing		

Structured Word Inquiry: Developing literacy and critical thinking by scientific inquiry about how spelling works 7

Alternate investigations of the same word family.

Investigate the structure of <knowledge>!



1. Analyze these words with word sums according to the hypothesis that they share the base <know>. (Can you prove all the affixes?) 2. Represent analyzed words in the Matrix.

prefixes	now	suf fix es				know
knowingly unknowingly knowledge knowledgeable				know know		ble
known knows knowable knowing unknown				know know know know	s able ing	

-ing -n -s -ly -ledge -able

WORDWORKS

Grade 4s investigate the structure of <knowledge>!

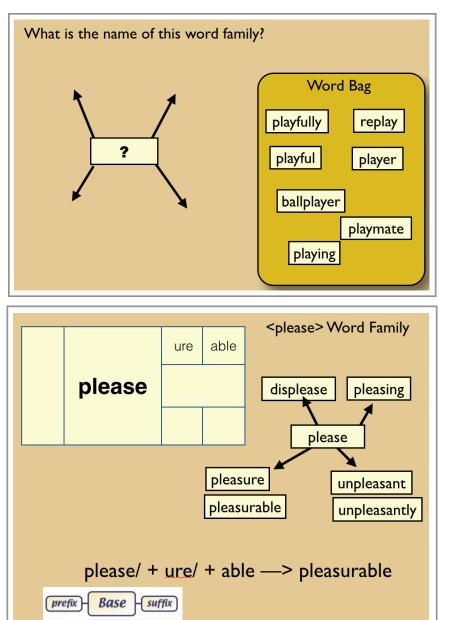
Circle the base <know>

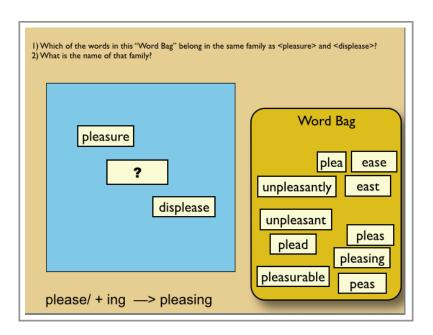
un-

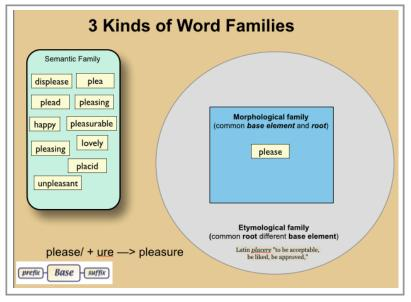
Write out the word sum for each word. Spell it out-loud as you write it! Remember to announce the <kn> and <ow> digraphs, and pause at the plus signs!

WWW.WORDWORKSKINGSTON.COM & WWW.WORDSINBOGOR.BLOGSPOT.CA

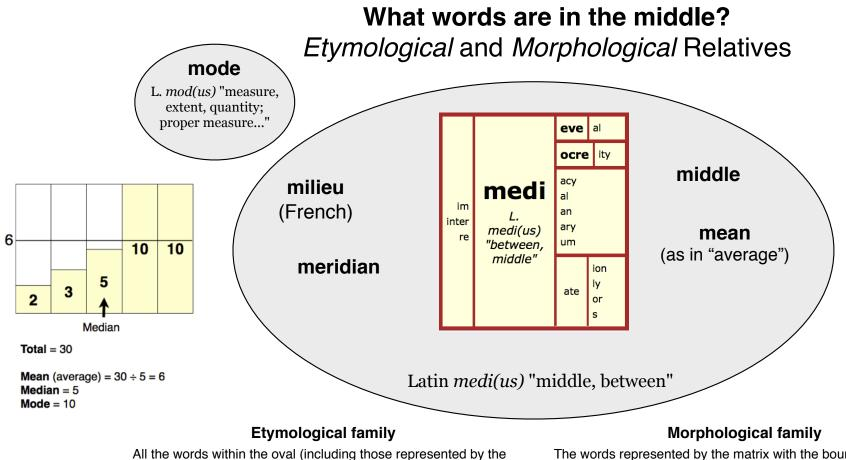
Structured Word Inquiry Activities...







See next page for a description of how to use the "structured and meaning test" to see clarify this task and for links to related resources.



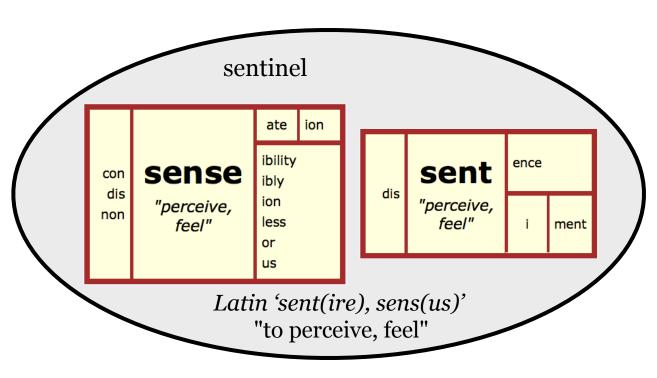
All the words within the oval (including those represented by the matrix) are in the same *etymological family* because they share the Latin root '*medi(us)*' with the sense of "middle, between".

Note that <mode> is not in the circle (etymological family) because it has a different root.

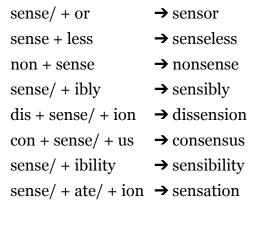
The words represented by the matrix with the bound base <medi> share not only that same *root*, but they also share the same *base element* spelled <medi>. To test whether a word belongs in this matrix, ensure that is has the same root, and then construct a word sum linking to the base <medi>.

- See how the words <middle> and <median> can share a meaning without sharing a base?
- When you understand the math concepts of <median>, <mean> and <mode>, why does it make sense that <median> and <mean> are related by a family that has to do with the idea of "between, middle" but <mode> is NOT related?
- Which sense, extent, quantity or proper measure, do you associate with the math concept of "mode"?

Etymological and Morphological Relatives of the Free Base Element <sense>



Word Sums for <sense> matrix



Word Sums for <sent> matrix

dis + sent	→ dissent
sent + i + ment	\rightarrow sentiment
sent + ence	\rightarrow sentence

Paragraph for <sense>

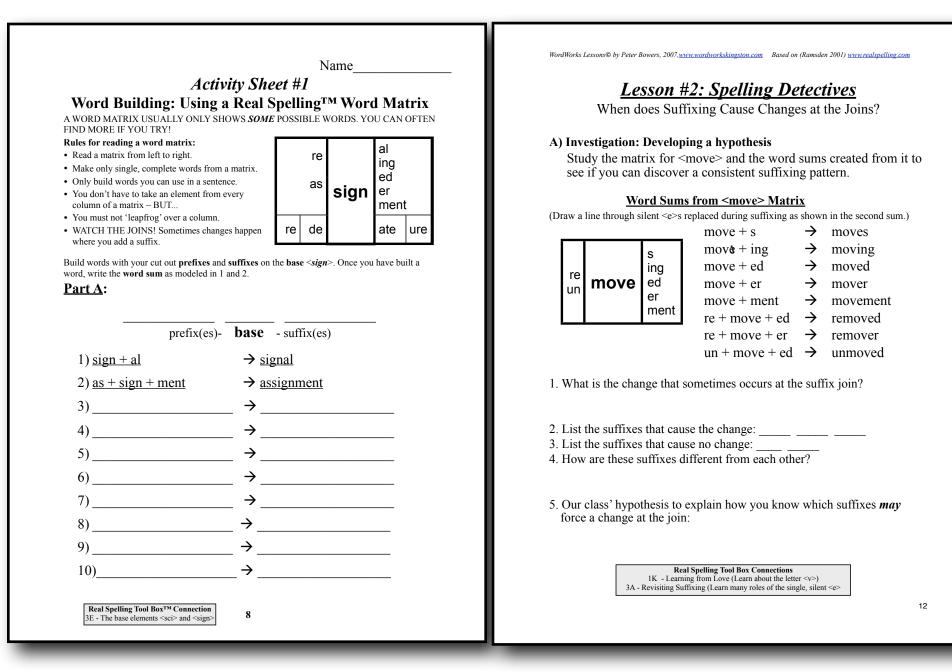
Decision by consensus vs majority rule

It is more difficult for a group to arrive at a consensus on a decision compared to majority rule. That hard work, however, helps everyone feel that their opinions have been heard and respected.

Observations / Reflections / Questions

- At first I had just the <sense> matrix, but then I noticed that three of my words shared the <sent> base, so I added the second matrix.
- I was not sure how to analyze <sentinel>. I didn't know what to do with the <inal> part, so I left <sentinel> as a base for now. Since it seems to be in this etymological family I left it in the circle.

- The suffixes <-ibility> and <-ibly> made me wonder. It is hard to believe
 <-ibility> is just one suffix. We tried <-ible + ity>, but this doesn't explain the <i>. The Oxford describes <-ibility> as a suffix forming nouns and gives the example of <accessibility> which works with a word sum with the base or stem <access>. Until I find a way to analyze <-ibility> deeper, I will treat it as a suffix until I find a deeper analysis.
- I wonder if there are more morphological families that grow from the Latin root 'sent(ire)'.
- I'm curious to better understand the connection between the idea of "perceive, feel" and the word <sentence>.
- I'm curious about the Latin root "sensus' for "perceive feel" too. I wonder if that explains the spellings <sense> and <sent>. I've heard of 'twin bases' and wonder if that might relate here.



WWW.WORDWORKSKINGSTON.COM & WWW.WORDSINBOGOR.BLOGSPOT.CA

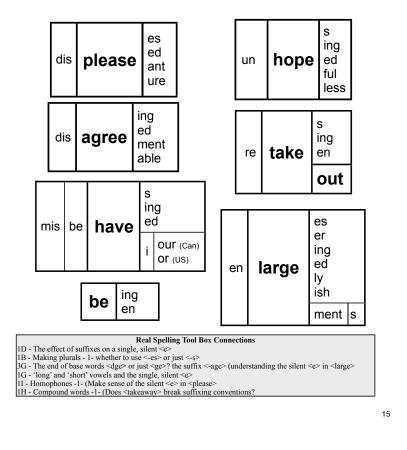
WordWorks Lessons© by Peter Bowers, 2007, www.wordworkskingston.com Based on (Ramsden 2001) www.realspelling.com

Lesson #2 Continued...

B) Testing our Hypothesis:

These matrices build on *base words* (a one *morpheme* word - no *prefix* or *suffix*) that end with the letter 'e'.

- · Create word sums from a variety of the matrices to test our class hypothesis. (You don't need to build every possible word from each matrix to test the hypothesis.)
- · Be ready to share interesting discoveries with the class. Any surprising findings, or words whose pronunciation changes when you add affixes?



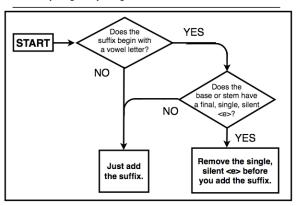
WordWorks Lessons[®] by Peter Bowers, 2007, www.wordworkskingston.com Based on (Ramsden 2001) www.reaslspelling.com

Activity #3

Flow Chart for Dropping the Single, Silent <e> During Suffixing

Instructions:

- On a separate page, rewrite the beginning of the word sum provided.
- Use the flow chart to identify the correct spelling when fixing the suffix to the base.
- When a silent <e> is replaced by a vowel suffix, cross it out on the left or the "rewrite" arrow" before competing the spelling on the left side of the arrow.





Word Sums

- 1. cave + ed \rightarrow 11. laze + y \rightarrow 2. create + or \rightarrow 12. rule + er \rightarrow
- 3. require + ment \rightarrow
- 4. smile + ing \rightarrow
- 5. rude + ly \rightarrow
- 6. brave + est \rightarrow 7. brave + $ly \rightarrow$
- 8. include + ing \rightarrow
- 9. lone + ly \rightarrow

16. operate + ion \rightarrow 17. smile + s \rightarrow 18. amaze + es \rightarrow 19. amaze + ment \rightarrow

ice + $v \rightarrow$

15 please + ure \rightarrow

13. imagine + ary \rightarrow

14. pure + ly \rightarrow

10. close + ness \rightarrow

Real Spelling Tool Box Connections 3A - Revisiting suffixing (Is <-y> a vowel suffix?)

20

Spelling Out & Writing Out Word Structure

Do these activities with guidance of the "Constructing Word Sums Booklet" (click here). Explore this page and this page for more on spelling out word structure.

Synthetic word sums:

- 1. Mark suffixing changes on left.
 - (See tools for suffixing conventions here and here.)
- 2. Spell out and write out your word structure hypothesis n the right side of the re-write arrow following the conventions in the "Constructing Word Sums Booklet".

Analytic word sums:

- 1. Spell out your hypothesis of the structure of the given word *without* the scaffolding of a completed word sum with a partner.
- 2. Test your hypothesis (or hypotheses) by writing out the substructure on the right of the word sum.

Note: To spell out the word structure in the "Analytic Word Sums", you need to identify whether the starter word is a base, or if it is complex.

Synthetic Word Sums

Analytic Word Sums

Substructure	\rightarrow	Surface Structure	Surface Structure	\rightarrow	Substructure
spring	\rightarrow	spring	reach	\rightarrow	
care + ful + ly	\rightarrow	carefully	react	\rightarrow	
spell + ing	\rightarrow		does	\rightarrow	
cute + er	\rightarrow		pliers	\rightarrow	
cut + er	\rightarrow		duckling	→	
act + ive + ity + es	\rightarrow		spilling	\rightarrow	
busy + ness	\rightarrow		rightfully	→	
busy + body	\rightarrow		logically	→	
graph + eme + ic	\rightarrow		C <i>i</i>		
phone + o + log + y	\rightarrow		disruptive	\rightarrow	
un + heal + th + y + ly	\rightarrow		assistance	\rightarrow	
nate + ure + al + ly	→		sisterhood	\rightarrow	
			bookkeeper	\rightarrow	

Videos of teachers and students spelling out word structure with word sums and working with matrices

• The word sum is the basic linguistic tool for analysis of morphological word structure. See Real Spelling tutorial films on this topic here.

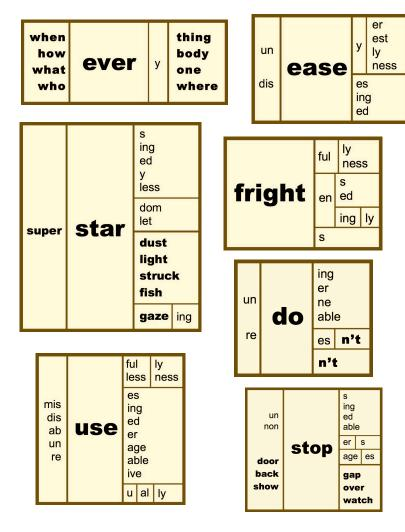
• Visit the <u>WordWorks YouTube page</u> for many videos illustrating and integrating spelling-out word structure into everyday instructional practice.

• See a <u>Skype tutoring session</u> with a Grade 2 student using spelling out of word structure with word sums and the matrix.

From the Matrix to the Word Sum

The starting point of making sense of English spelling, and thus the foundational strategy for structured word inquiry is gaining practice building word sums from matrices.

All of these matrices are taken from the 70 matrices DVD. You can copy and paste any of those matrices to build lessons in minutes.



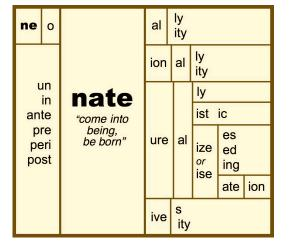
Rules for reading a word matrix:

- Read a matrix from left to right.
- Make only single, complete words from a matrix.
- Only build words you can use in a sentence.
- You don't have to take an element from every column of a matrix BUT...
- You must not 'leapfrog' over a column.
- WATCH THE JOINS! Sometimes changes happen where you add a suffix.

Some Challenges

Write your word sums that come from these matrices on a separate page. Investigate the matrices to build word sums that...

- Produce compound words.
- · Show each of the suffixing changes.
- Force a change in the pronunciation of the base.
- That produce complex words that have 'long vowel sounds'.




Some Questions

- Can you find a base with a digraph that can represent more then one phoneme?
- What base uses a trigraph?
- What base uses a <t> to represent /t/ in one derivation, but /ʃ/ in another derivation (the same phoneme commonly associated with the <sh> digraph).
- What questions challenges could you give your class from these matrices?

Chart" Generative Word Wall: The Classroom "Sticky-Note Morpheme

ended up developing an "affix theory section" next to the chart where students could post affixes they had noticed in words they encountered in any context. These theories of affixes were only placed on the rate affix that worked with a number of words. More images of these tools in classrooms can be found Over time, a class builds up a bank of morphemes that they then use as a reference in continuing invescover that convention in *Activity 2*. All along, students want to add new morphemes to the chart. I ended up developing an "affix theory section" next to the chart where students could post affixes they 'official chart' when the class was convinced that the student's theory was demonstrated to be an accu-Morphemes on sticky notes and this chart can be used to model the building block nature of words. tigations of words. I don't organize the suffixes into vowel and consonant categories until after we dison the WordWorks website.



They had to include a word sum using the proposed suffix. It never takes long before "Affix Theories" section: Students post sticky notes with their theories of affixes. I am pestered to take up these theories in class discussions so we could decide which discoveries belonged on the "official chart". \sim

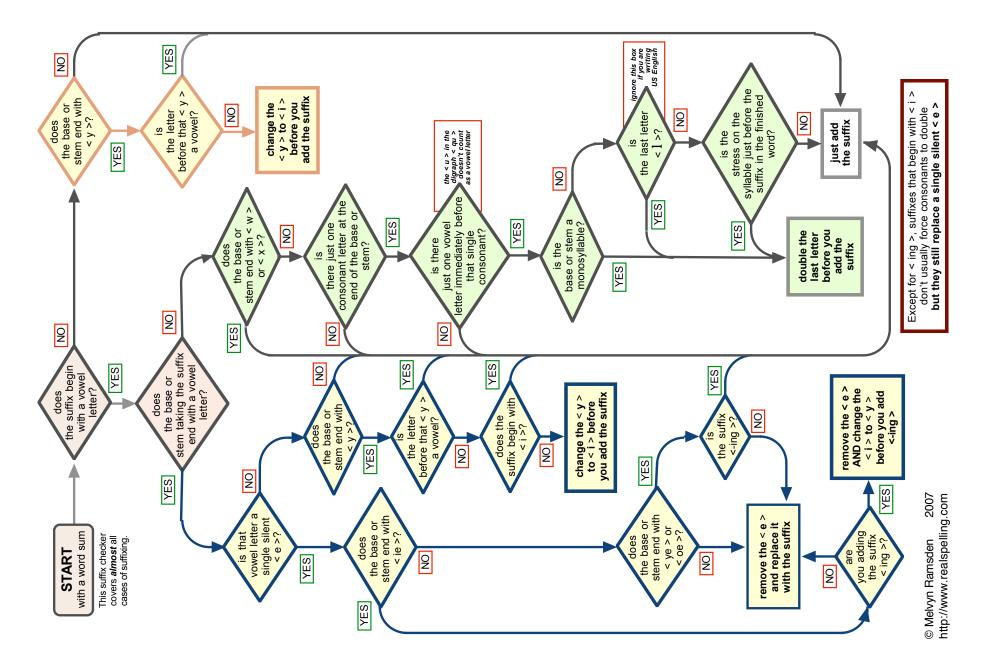
Prefixes and their variations this list is not exhaustive

supertranssemipolypostretrowithultra--qns synteleprepro--mns sym-syltra-transesuc-suf--6ns -dns -sns-'n redsyssurę syhypermeta-^{meth-} monohypointromale-^{mal-} interinfraintraparamis--uou -uom perimetperhypþ par--do .≟ ö <u></u> ÷ <u>ك</u> 6 <u>_</u> circumcontraextracontrocatacomdyscathepi--uoo diadisforeucat--Sor ę -С Ч enex--0 -də ģ ÷ difef-÷ φ (ое) (ое) (gk) amphibeneanteambantianaapo-beabs--yd abad-aantbinanag-al-Ŀ D anafanar-ar-Ψ asφ ዋ ੜਾ

Structured Word Inquiry: Developing literacy and critical thinking by scientific inquiry about how spelling works

A good dictionary will list prefixes as separate entries

Many elements claimed as "prefixes" are not necessarily so. For instance, <mid> and <fore> are bases, so <midday> and <forecast> are actually compound words.



	Kit <mark>1</mark>	Kit <mark>2</mark>	Kit <mark>3</mark>	Kit <mark>4</mark>
Α	The <i y=""> relationship Part 1</i>	The trigraph <igh> 2 : vowel letter + <igh></igh></igh>	Revisiting basic suffixing patterns	Consonant letter doubling with polysyllables
В	The plural suffix <-(e)s> The basic pattern	Grapheme alternatives <ck>/<k> and <tch>/<ch>?</ch></tch></k></ck>	Signs of words from Greek: -1-	Being more precise: 'free' and 'bound' base elements
С	Consonant letter doubling with monosyllables	The letter <n> and graphemes that contain it</n>	Constructing plurals When the base or stem changes	Letters <o> and <u>: conventions that concern them</u></o>
D	The functions of final single non-syllabic <e></e>	Homophones 2 Single-element homophone pairs	The several facets of the digraph <ea></ea>	Constructing the plurals of words with final <o></o>
Е	The trigraph <igh> Part 1 : consonant letter + <igh></igh></igh>	The trigraph < ugh > and other graphemes for the phoneme /f/	The base elements <sci> and <sign></sign></sci>	Using the apostrophe 2: showing possession
F	The phonology of the graphemes < c > < k > and < ck >	Two important families: the 'wh-words' and < them / they / their>	The <i y=""> relationship Part 2</i>	The suffixes <-ion> <-ian> <-ity>
G	The orthographic phonology of 'long A'	Graphemes for the 'long U'	Graphemes for / dʒ/, the suffix <-age>, final <ge> or <dge></dge></ge>	When to use the suffix <-t> instead of <-ed>
н	Compounding and its components	Letters <w> and <x> their place in English orthography</x></w>	The orthographic phonology of / f /	Signs of words from Greek: -2-
	The orthographic phonology of 'long E'	Free base elements with final <f> <l> <s> or <z></z></s></l></f>	Learning from the spellings <dissect><disease> <disaster></disaster></disease></dissect>	Double <cc> is rare in English spelling</cc>
J	The lessons of the suffix <-ed>	The suffixes <-er> <-est> <-ist>	The spelling of numbers	Choosing between final syllabic <le> and <-al></le>
K	Learning from the spelling of <love></love>	Learning from the spelling of < was >	Homophones 3 Homophones that may be complex	Graphemes for the phoneme /ʃ/
L	The phonology of 'long I' and 'long O'	Naming the days of the week	Using the apostrophe 1: Showing Omission	The suffixes <-y> <-ie> <-ee>

Kit <mark>5</mark>	Kit <mark>6</mark>
The digraph <ui></ui>	The variable suffix <-able / -ible>
Words with unexpected <h></h>	Prefixes that have variable forms
Fine tuning of the suffixing conventions	Eponyms
The suffixes <-or> <-er>	Heteronyms and homographs
Plurals -4- Final details	Etymological project: names of fabrics
The suffixes <-ery> <-ary> <-ory>	American and British spelling differences
More about compounds	The IPA symbol system
Twin base elements	Connecting vowel letters
Portmanteau words	The grapheme < ugh >
The twin bases < cede / cess > < sede / sess >	Learning from < privilege >
Homophones -4- and holorimes	Words from Arabic
Etymology: words to do with stars	Voiced consonants The shewa

These Themes are being re-written for the Tool Box 2 multimedia format

These Tool Kits are in TBox2 multimedia format

Links & Resources

Wordworks: www.wordworkskingston.com

Free resources, images, video clips and descriptions of this instruction in action around the world.

- YouTube_videos of structured word inquiry in practice.
- WordWorks Newsletter: Email us at <u>wordworkskingston@gmail.com</u> to receive our free Newsletter with updates, Word Detective Episodes and frequent extra resources. See a recent example <u>here</u>.
- Teaching How the Written Word Works (Bowers, 2009). This book builds on the 20 session intervention study I conducted (Bowers & Kirby, 2010) in Grade 4 and 5 classes. The lessons with the <sign> and <move> matrices are the first lessons in that book. Email Pete to order a copy.

Real Spelling <u>www.realspelling.fr</u>

This is not a spelling program or teaching approach. It a reference that explains how English spelling works. Find many free resources and also excellent resources for sale.

LEX: Linguist-Educator-Exchange (Get LEX grapheme cards here)

<u>This excellent blog</u> by Gina Cooke for educators who trying to make sense of the linguistic structure of words.

On-line Structured Word Inquiry Tools:

The Word Searcher:

A key <u>free tool</u> for collecting words according to surface patterns so that word scientists can investigate the substructure of words. This is an invaluable tool for your spelling investigations.

Mini Matrix Maker

A <u>basic tool</u> for typing word sums and turning them into matrices. See a "how to video" at this <u>link</u>.

The Word Microscope:

<u>This software</u> allows the user to construct matrices from word sums, search for likely members of morphological families and much more. It guides learners in their quest to make sense of English spelling.

See a short user's manual and "how to video" here.

Real Spellers: www.realspellers.org

This website by Matt Berman (Grade 4 teacher at <u>Nueva School</u> in Hillsborough, California) is an excellent site for resources and spelling discussions from teachers around the world.

Teacher Blogs with Videos, Investigations etc:

- · SWI "Investigations" Resources & videos from Pete on Real Spellers
- Dan Allen's Grade 5 Blog
- Ann Whiting's Grade 7 Blog
- <u>Skot Caldwell's Grade 4/5 Blog</u>
- Mary Beth Steven's Grade 5 Blog
- Lyn Anderson's blog for SWI in the early grades
- Jen Munnerlyn's Literacybytes Blog

References

- Bowers, P. (2009). *Teaching how the written word works*. (Available from www.wordworkskingston.com)
- Bowers, P.N., & Cooke, G. (2012, Fall). <u>Morphology and the common core building</u> <u>students' understanding of the Written Word</u>. *Perspectives on Language and Literacy.* 31-35.
- Bowers, P.N., & Kirby, J. R. (2010). Effects of morphological instruction on vocabulary acquisition. Reading and Writing: An Interdisciplinary Journal, 23, 515–537.
- Bowers, P.N., Kirby, J.R., & Deacon, S.H. (2010). <u>The effects of morphological instruc-</u> tion on literacy skills: A systematic review of the literature. *Review of Educational Research, 80*, 144–179.
- Carlisle, J.F., (2010). Effects of Instruction in Morphological Awareness on Literacy Achievement: An Integrative Review. *Reading Research Quarterly*, *45*, 464–487.
- Chomsky, C. (1970). <u>Reading, writing, and phonology</u>. *Harvard Educational Review*, 40, 287–309.
- Goodwin, A.P., & Ahn, S. (2010). A meta-analysis of morphological interventions: effects on literacy achievement of children with literacy difficulties. *Annals of Dyslexia*, 60,183–208.
- Henry, M. K. (2010). Unlocking literacy: Effective decoding & spelling instruction. Baltimore: Brookes.
- Kirby, J.R., Bowers, P.N., & Deacon, S.H. (2009, August). Effects of instruction in morphology on reading. Paper presented at the biannual meeting of the european Association for research in Learning and Instruction, Amsterdam, the netherlands.
- Nunes, T., & Bryant, P. (2006). Improving literacy by teaching morphemes. New York: Routlege.
- Reed, D. K. (2008). A synthesis of morphology interventions and effects on reading outcomes for students in Grades K-12. Learning Disabilities Research & Practice, 23, 36-49.
- Treiman, R., Kessler, B. (2005). Writing systems and spelling development. In M.J. Snowling & Hulme, C. (Ed.) *The science of reading: A handbook.* (pp. 120-134). Malden: Blackwell Publishing.